



# Digital Signage & Advertising Opportunities

### Welcome

### Reach your audience with your message!

Digital advertising display units are positioned in high-traffic areas within and surrounding the Metro Toronto Convention Centre (MTCC) to conveniently provide event attendees with engaging information on your event.

We're offering extensive digital opportunities to not only further brand your events but to also allow your sponsors to reach your audience. In turn, your attendees will be more engaged with your event messaging as the visually-enhanced screens provides countless ways to entertain, educate, and inform.

We've added high-viewer impact digital walls to the MTCC which we are very excited about. There are two digital walls in the North Lobby, one by the North Bridge and two in the South Building on Level 500 and Level 600. This adds to our existing roster of 30 general purpose signs, two exterior LED marquee screens and 77 meeting room signs.

Create more holistic experiences through our digital sign capabilities for both your attendees and sponsors at your events with our visually appealing digital walls. Adding engaging imagery and animation to your event or conference livens up your brand and elevates the entire experience.

To discuss your signage ideas and advertising opportunities, please contact:

Digital Media and Advertising Sales Manager Metro Toronto Convention Centre



## Digital Advertising





Locations: North East and West Lobby, Bridge, South Level 500, South Escalator.

	Spot	Price per Wall / Ad
Half Day (6 hours)		
	10 seconds in 2-minute rotation	\$100
	30 seconds in 5-minute rotation	\$200
One Day		
	10-seconds in 2-minute rotation	\$250
	30 seconds in 5-minute rotation	\$350
Multiday		
An event or conference that is two (2) or more days.	10-seconds in 2-minute rotation	\$600
	30 seconds in 5-minute rotation	\$750

#### **Multiday Buyout**

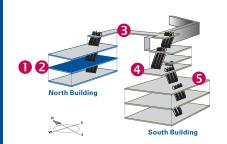
The option to purchase all of the advertising space, both digital and non-digital including the pre-function areas, for the duration of the event or conference.

Refer to Policies page.

\*Restricted to events that have entire rental of MTCC building

Please contact for details.

## Digital Walls



#### Locations

- 1. North West Lobby, L200
- 2. North East Lobby, L200

#### **Screen Dimensions**

Overall size: 15.93' x 4.50' Eight 55" LCDs tiled

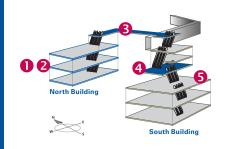
#### **Specifications**

3840 x 1080 pixels .jpg, .mov, .mp4





## Digital Walls

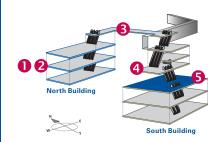


Locations	Screen Dimensions	Specifications
<b>3.</b> Bridge, L300	Overall size: 23.9' x 6.75'	3840 x 1080 pixels
	Eighteen 55" LCDs tiled	.jpg, .mov, .mp4
<b>4.</b> South , L500	Overall size: 24.57' x 7.56'	3120 x 960 pixels
	LED	.jpg, .mov, .mp4





## Digital Walls



#### Locations


**5.** South Escalator, L600

#### **Screen Dimensions**

Overall size: 13.23' x 3.78' LED

#### **Specifications**

1680 x 480 pixels .jpg, .mov, .mp4





**Locations:** meeting room entrances. Total of 77 meeting room signs.

#### **Branding and Sponsorship Recognition**

Types of messaging includes Brand logo, Welcome signs, sponsor recognition, informative signs of the event.

Package	Description	Price per Wall / Ad
Complimentary	Event Logo Event Name / Title Session Title and Time Session Details Agenda (optional)	No Charge
One Day	Custom / Variant: Artwork / design supplied or MTCC to create (Design quote to be provided)	\$200 for initial screen + \$50 for each additional screen
Multiday An event or conference that is two (2) or more days.	Custom / Variant: Artwork / design supplied or MTCC to create (Design quote to be provided)	\$500 for initial screen + \$150 for each additional screen

### Meeting Room Signs

#### **Locations**

77 Meeting Room Signs

#### **Screens**

40" LCD

#### **Specifications**

(fullscreen)

1080 x 1920 pixels .jpg, .mov, .mp4

#### **Complimentary:**



#### Variant:



#### **Custom:**







### North Exterior LED Digital Screens

**Location:** Up above the North Building Front Street entrance.

#### Location

North Building Front Street entrance

#### **Screen Dimensions**

Overall size: 6'3" x 11'3" Two-sided LED

#### **Specifications**

352 x 192 pixels .jpg, .mov, .mp4

Description	Complimentary start at move-in	<b>1-Day Prior</b> and duration of Event	<b>7-Days Prior</b> and duration of Event
Complimentary template artwork or client's custom creative. To include: - Event Logo - Event Date(s) - Building location (North/South)	No Charge	\$250	\$500
Duration 10 sec. Rotation 2 min.			



Location: Parallel to Bremner Blvd. - South Building.

#### Location

South Building Street Level Bremner Blvd.

#### **Screen Dimensions**

Overall size: 8'4" x 12'7"

Two-sided LED

#### **Specifications**

384 x 576 pixels .jpg, .mov, .mp4

Description	Complimentary start at move-in	<b>1-Day Prior</b> and duration of Event	<b>7-Days Prior</b> and duration of Event
Complimentary template. To include: - Event Logo - Event Date(s) - Building location (North/South)	No Charge	\$250	\$600



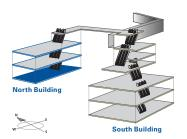
**Locations:** Common attendee entrances and high traffic areas of pre-function space.

Total of 22 interior LCD screens.

#### **Branding and Sponsorship Recognition**

Types of messaging includes Brand logo, Welcome signs, sponsor recognition, informative signs of the event.

Description	Locations	Price
Entrance Package Total of 11 locations All common attendee entrances which include both full screen and banner size advertising space	Level 200 x 1 full screen Level 200 x 4 banner size PATH Level x 1 banner size Level 500 x 2 banner size Level 600 x 1 full screen Level 600 x 2 banner size	Per Event: One 10-second spot: \$500 + \$100 for each additional 10-sec. spot
Individual Full Screens		
Choice of 7 locations:	Level 100 x 1	Per Screen / Per Event:
	Level 200 x 1	One 10-second spot: \$100
	Level 600 x 1	+ \$50 for each additional
	Level 700 x 2	10-sec. spot
	Level 800 x 2	
Individual Banner Size		
Choice of 15 locations:	Level 100 x 2	
	Level 200 x 4	Per Screen / Per Event:
	PATH Level x 1	One 10-second spot: \$100
	Level 500 x 2	+ \$50 for each additional
	Level 600 x 2	10-sec. spot
	Level 700 x 2	·
	Level 800 x 2	



#### Location

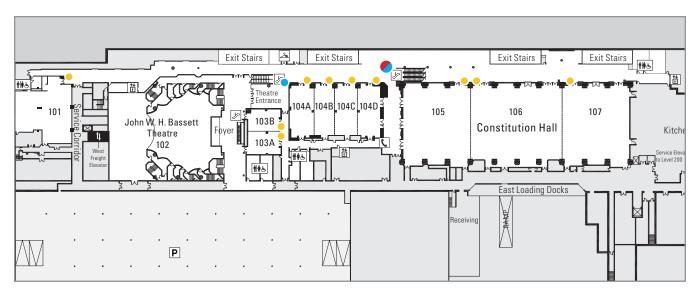
Level 100 Full screen x 1; Banner x 2

#### **Screens**

55" LCD

#### **Specifications**

full screen: 1360 x 768 pixels banner: 1360 x 150 pixels .jpg, .mov, .mp4



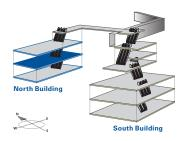


**LCD Full Screen & Banner** / outside Room 104D



**LCD Banner** / John W. H. Bassett Theatre pre-function

- LCD Full Screen
- LCD Banner
- Meeting Room



#### Location

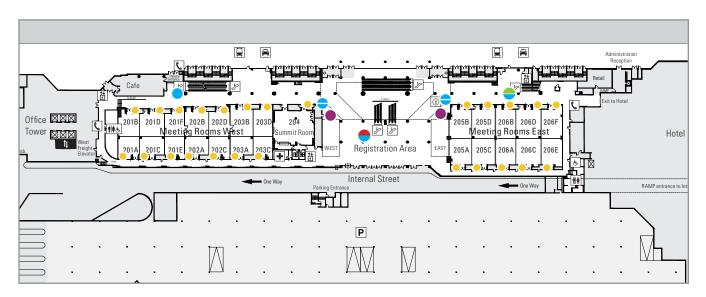
Level 200 Full screen x 1; Banner x 7

#### **Screens**

55" LCD

#### **Specifications**

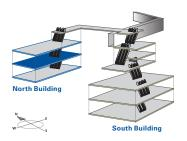
full screen: 1360 x 768 pixels banner: 1360 x 150 pixels .jpg, .mov, .mp4





#### LCD Full Screen & Banner / Registration area

- LCD Full Screen
- LCD Banner
- Directional LCD
- Meeting Room Screen
- Digital Wall



#### Location

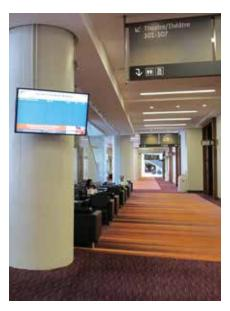
Level 200 Full screen x 1; Banner x 7

#### **Screens**

55" LCD

#### **Specifications**

full screen: 1360 x 768 pixels banner: 1360 x 150 pixels .jpg, .mov, .mp4




LCD Banner / outside 201F



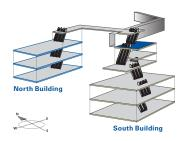
LCD Banner / West Registration Area



LCD Banner / outside 206D



LCD Banner / East Registration Area, Guest Services



#### Location

PATH Level, Banner x 1

#### **Screens**

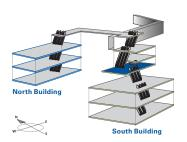
55" LCD

#### **Specifications**

banner: 1360 x 150 pixels .jpg, .mov, .mp4



LCD Banner / PATH Level area



#### Location

Level 500, Banner x 2

#### **Screens**

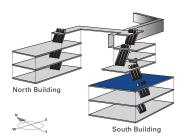
55" LCD

#### **Specifications**

banner: 1360 x 150 pixels .jpg, .mov, .mp4



**LCD Banner / Guest Services** 



#### Location

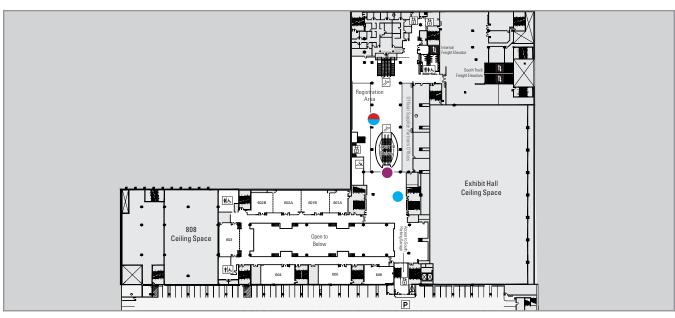
Level 600 Full screen x 1; Banner x 2

#### **Screens**

55" LCD

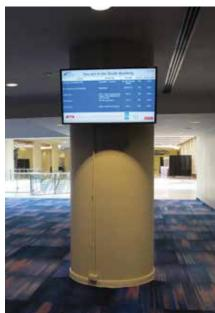
#### **Specifications**

full screen: 1360 x 768 pixels banner: 1360 x 150 pixels .jpg, .mov, .mp4



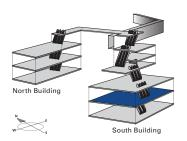


**LCD Full Screen & Banner** / Registration area



LCD Banner / South parking entrance

- LCD Full Screen
- LCD Banner
- Meeting Room
- Digital Wall



#### Location

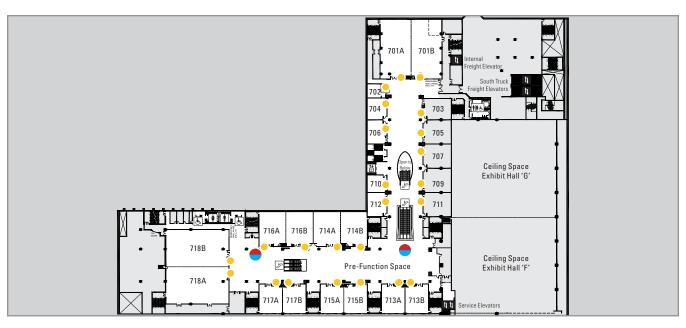
Level 700 Full screen x 2; Banner x 2

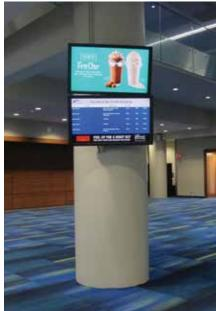
#### **Screens**

55" LCD

#### **Specifications**

full screen: 1360 x 768 pixels banner: 1360 x 150 pixels .jpg, .mov, .mp4



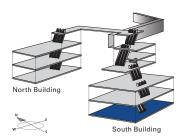


**LCD Full Screen & Banner** / Prefunction area



LCD Full Screen & Banner / outside 716A

- LCD Full Screen
- LCD Banner
- Meeting Room



#### Location

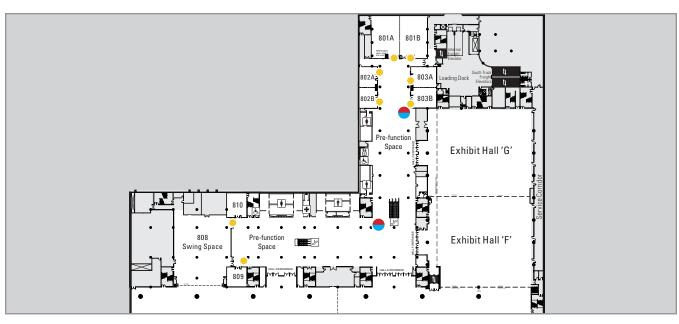
Level 800 Full screen x 2; Banner x 2

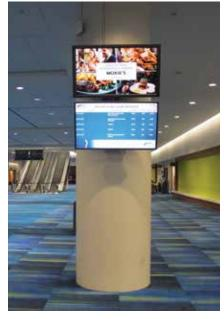
#### **Screens**

55" LCD

#### **Specifications**

full screen: 1360 x 768 pixels banner: 1360 x 150 pixels .jpg, .mov, .mp4





**LCD Full Screen & Banner** / outside Hall E



**LCD Full Screen & Banner** / outside 803B

- LCD Full Screen
- LCD Banner
  - Meeting Room

### **Policies**

No Exclusive rights on digital walls / screens unless entire MTCC building is rented.

**Meeting Room Digital Walls** are only for rented meeting room spaces.

**North Building Digital Walls:** these signs can only be exclusive if the North Building is rented.

**South Building Digital Walls:** these signs can only be exclusive if the South Building is rented.

**Bridge Digital Wall:** these signs can only be exclusive if the entire building is rented.

Images / animations to be submitted a minimum of 10 business days before event move-in date.

All content to be reviewed and approved by MTCC.

Please speak with Digital Media and Advertising Sales Manager for further details.

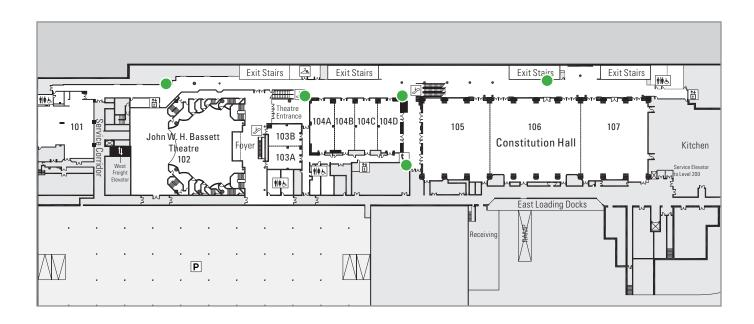
Digital Media and Advertising Sales Manager Metro Toronto Convention Centre



## Print Advertising




### **LEVEL 100** Print Advertising Opportunities










Example 1.
Pillar wrap – Lounge,
Constitution Hall



Example 2.
Pillar wraps
Pre-function,
Constitution Hall



Example 3. Glass decals Pre-function, main escalators



**Example 4. Glass decals and escalator well runners** – Pre-function, main escalators up to Level 200



**Example 5. Escalator well runner** – Theatre pre-function escalators up to Level 200

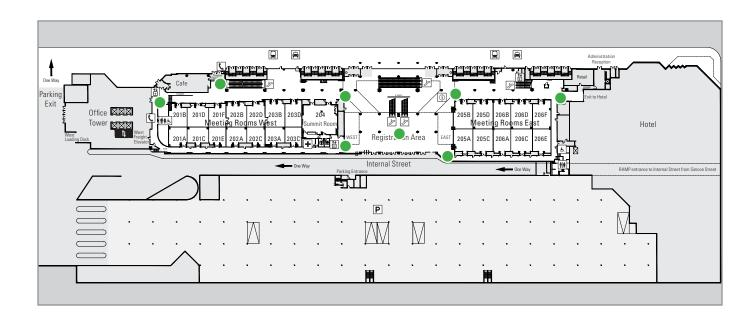


Example 6.
Glass decals
Theatre pre-function
escalators up to
Level 200



Example 7.
Glass decals
and pillar wrap
Theatre pre-function

### **LEVEL 200** Print Advertising Opportunities









Example 1. Glass decal Lounge area, across Room 206F



Example 2.
Escalator well
runners
Pre-function, east
hall meeting rooms,
escalators up to
Exhibit Hall C / South
Building



Example 3.
Glass decals
Pre-function, east
hall meeting rooms,
escalators up to
Exhibit Hall C / South
Building



Example 4.
Pillar wraps
Pre-function, east
hall meeting rooms



Example 5.
Escalator well
runners and
glass decals
Registration area
escalators up
to Exhibit Hall B




Example 6.
Glass decals, pillar wraps and hanging banners
Registration area



Example 7.
Pillar wraps
Registration area




Example 8.
Glass decals
Registration area
escalators down to
Level 100



Example 9.
Glass decals and escalator well runners
Registration area escalators down to Level 100



Example 10.
Pillar wraps
Pre-function, west
hall meeting rooms



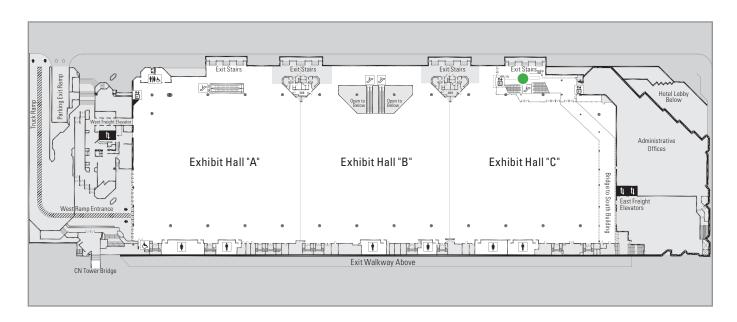
Example 11.
Escalator well
runner
Pre-function, west
hall meeting rooms,
escalators up to
Exhibit Hall A



Example 12.
Glass decals and pillar wrap
Pre-function, west hall meeting rooms, escalators up to
Exhibit Hall A

### ■ North Building

### **LEVEL 300** Print Advertising Opportunities











Example 1.
Glass decals
Pre-function Exhibit
Hall C escalators
down to Level 200
east hall meeting
rooms



Example 2.
Glass decals and hanging banners up on Bridge Level view from prefunction escalators Exhibit Hall C

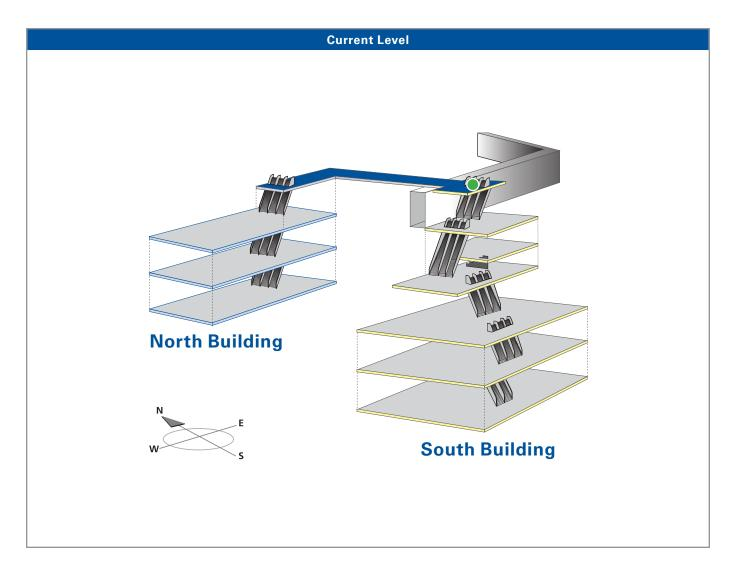


Example 3.
Glass decals and escalator well runner
Pre-function Exhibit Hall C escalators up to Bridge Level



Example 4.
Black out drape
black out drape with
a solid structure
installed for the main
entrances to the
Exhibit Hall


### **BRIDGE LEVEL** Print Advertising Opportunities







Example 1.
Glass decals
Connecting Bridge
over Exhibit Hall C
(view to north)



Example 2. Glass decals Connecting Bridge over Exhibit Hall C (view to south)



Example 3.
Ceiling and hanging banners
Connecting Bridge (view to south)



Example 4. Glass decals Connecting Bridge (view to south)

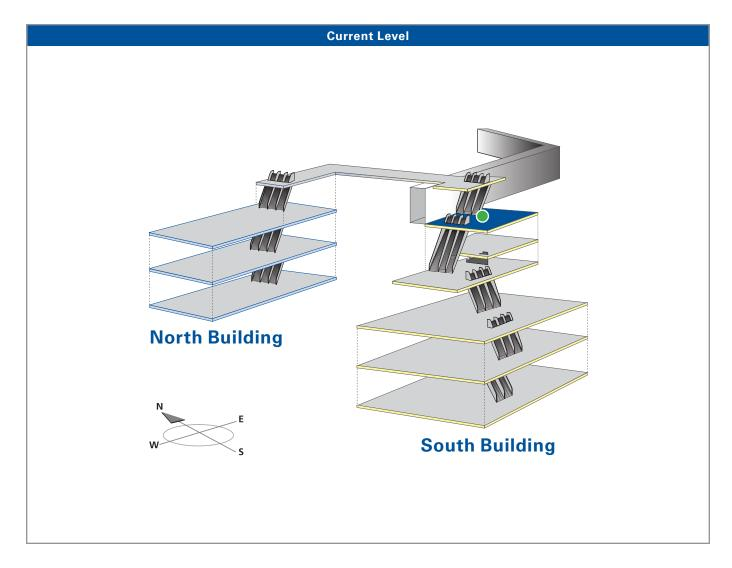



Example 5. Glass decals Connecting Bridge (south side)



Example 6.
Pillar wraps and glass decals
Connecting Bridge (south side)

### PATH LEVEL Print Advertising Opportunities





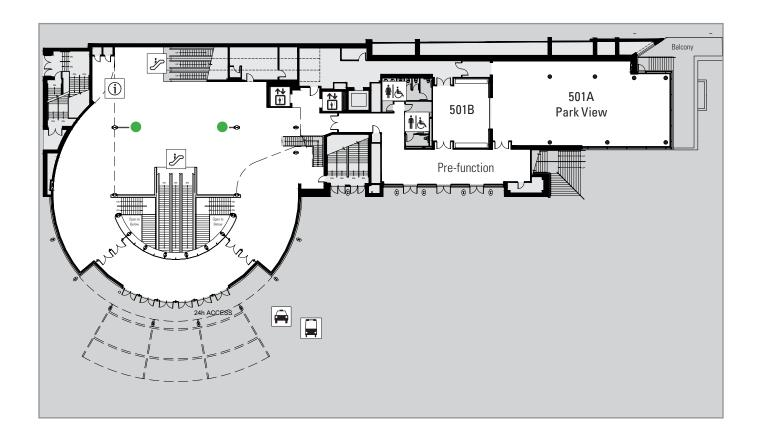


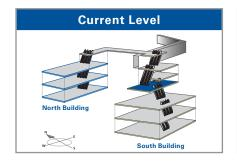
Example 1.
Glass decals,
escalator well
runners, and pillar
wraps
PATH Level,
escalators up to
Bridge Level




Example 2. Pillar wraps PATH Level, exit to skywalk to Union Station

# **LEVEL 500** Print Advertising Opportunities










Example 1.
Wall panel
Lobby escalators up
to PATH Level



Example 2. Glass decals and well runners Lobby escalators up to PATH Level



Example 3. Glass decals Lobby view up to pre-function Room 401 - Terrace View

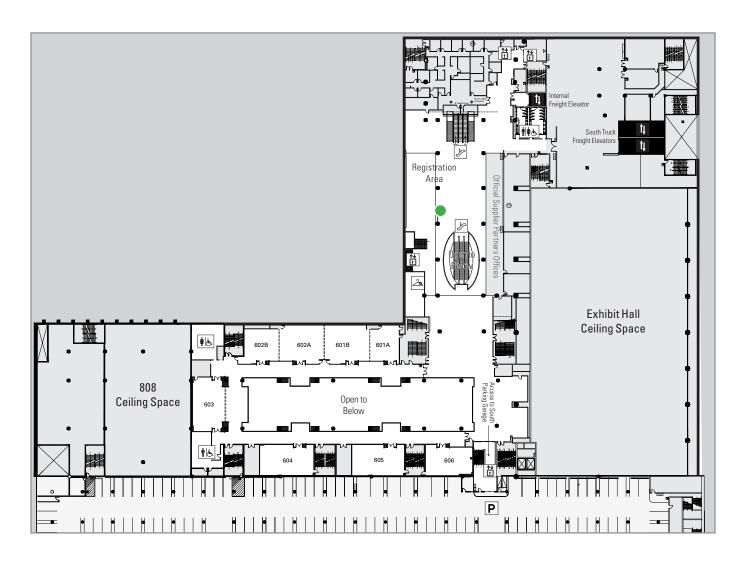


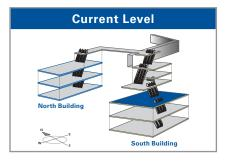
Example 4.
Glass decals
Lobby escalators
down to Level 600




Example 5.
Glass decals
main entrance to
Lobby

### **LEVEL 600** Print Advertising Opportunities










Example 1. Glass decals and escalator well runners Registration area escalators up to Level 500



Example 2.
Banners , glass
decals, pillar wraps
Registration area
escalators down to
Level 700



Example 3.
Glass decals
and banners
Registration area
escalators down to
Level 700




Example 4.
Pillar wraps
Registration area

### **LEVEL 700** Print Advertising Opportunities











Example 1.
Pillar wraps
north hall meeting
rooms pre-function
area




Example 2. Glass decals, hanging banners, escalator well runners main escalators up to Level 600



Example 3.
Glass decals,
banners, escalator
well runners
main escalators up
to Level 600



Example 4. Glass decals, hanging banners main escalators down to Level 800

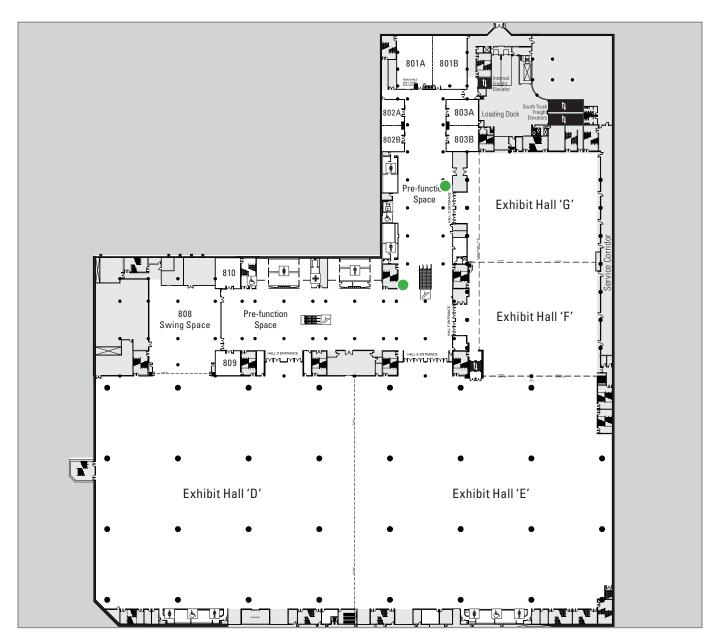


Example 5.
Glass decals,
escalator well runner
pre-function west
hall escalators down
to Level 800



Example 6.
Banners, glass
decals, pillar wraps
700 café area, view
of Level 600 bridge
to/from parking

## **LEVEL 800** Print Advertising Opportunities









Example 1. Glass decals, escalator well runners main escalators up to Level 700






Example 2.
Glass decals,
hanging banners,
pillar wraps
north hall meeting
rooms pre-function
area




Example 3.
Pillar wraps
pre-function area,
Exhibit Hall E / F



Example 4.
Pillar wraps
pre-function area,
Exhibit Hall D



Example 5. Glass decals, pillar wraps Exhibit Hall D escalators up to Level 700



Example 6.
Glass decals,
escalator well
runner
Exhibit Hall D
escalators up to
Level 700

